R.C.C.B-Residual current circuit Breaker. F.L. C.B. - Earth Leakage circuit Breaker M.C.C.B. morded case circuit Breaker T.P. T. C- Tripple Pole Iron chad D.P.I.C - DOUBLE POLE IMON CLOS Ricic - Rainforced cement concrete M.C.B-miniature circuit Breaker O.C.B. OIR CIRCUIT BREAKER A.C.S.R-Aluminium conduction steel rainforced. C.T.S- cap type sheated T.R.S. - Tough number sheathed C. V. T - constant vortage transformer. C.F.L - compact fluxoscont Lamp. B.T.S - Burgau of indian standard. B.O.T. U-Board of trade unit. D.B - DISTRIBUTION box D.P. DOUBLE POLE. D.P.D.T- Double Pole double through D.P.S.T- DOUBLE POLE Single through H.P. M. V. L - High Pressure Mericary vapour lamp. H.R.C. High repturing cartiaged I.C.D.B. Irron clad Double Pote. distribution board I.C.T.P. Iron clad tripple pole L. A .- Lightening armhester O.L.T.C- over road mirriag coil. P.T. L. C - paper insulated load cover. S.D.B- Sub-distribution BOX S.M. S- SUB- main bax switch S.P. D.T- single pole double through 3. V. L - Sodium vapour Lamp. S. W. G - Standard wine gauge T.D.R. Time delay relay T.P.D.T - Tripple POIR double through T. P.S.T- TREPPIE POIL Single through W.P.C-WETHER PROOF Cable. P.C.C- PRE sheath cement concrete T.P. M.O - Truipple pole mechanically openated switch

R.E.C- Ruman ejectnessication componation

```
M.C.C.B. Morded cale cinquit oneaken
 T.P.N.M.C.B. TRUPPLE pole with number miniature circuit
  F.C.c. - Fandy continuity conductor Breaker
  R.S.J - Rolled Steel joint 19 3109. Significant
P. C. C- Plane cement concrete
              Gunner Rapides Faring Faired - 312 41
and magny purmagn snoppor Note 1. V. M. a. M.
known to a with with the stop white of mis part of the
               refer slating but the pele pele
```

wine 8 coules

wine

? A single conduction which may be barre on covered with insulated is known as a wine.

7 A several wine with insultation 8 standard together then is known as a cable.

7 The cable consists of 3 parets

(1) conduction on cone

mi) insulation

mi) orther consumed are known as butofferting CHOICE OF CONDUCTOR.

The choice of conductor for a given application is done keeping in mind the romoving consideration.

is connect carrying capacity.

The current countying capacity of weatherton size is the maxim current that it can count without overloading and overheating.

(1) Resistance & impedance.

The current size must have low Resistance per unit length so that the losses are acceptable within the limits.

(m) mechanical strongth

The conductor size used in earlie must provide sufficient physical strength for insulation without streening on beading.

in Flexibility.

The conductor should be sufficient flenible to withstand the installation stresses without be becoming brithle.

(V) conductor consiguration

The conductor must have consiguration that Provides most exticient transmission of Power and the same of the same

conductor materials

-7 The conductions material used for come of the Conductor , generally the conducting material used for electrification purpose are copper and Aluminium.

& copper is used due to it's high mechanical strength, durable and ductive in natura . It can instant high temphature and dampness. It is again devided into appealed copper and handrawn copper.

- Generally Aluminium is used due to it's lite in weight and emipper in cost as compane to other conducting materials.

Insulading Maderial

or various insulating material are used for safety Parposes. These are as follows,

(1) Rubben

the other properties the grapes of (i) were coursed indian unpper (N.I.K) (111) paper

(11) poly vinge characte (p.v.c)

W) cotton & sitk inscription

- Wi Gutta porchina sample some supplication

win vorenish combric

(MIS) FOR AE

in sulation, it top attended hims these are the reputed insulation used in various purpose.

wineing systems

A vermous of mines course ding narrious assesonies for distribution of electrical energy from supply seeded wegen to erecturious consomina suched govice such or sous, signes and athou approved on thurough controlling and soutety devices is known as

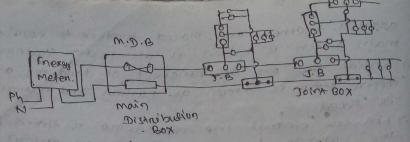
system of distribution

(1) distribution system

- This system of which girls generally adopted for consumers of domestic installation, > The fotome fuse of various sub-short on are

snowbed together and placed together to rear of malo writch is known as distribution, system. 7 inside the Box of monsked or hondwood a copper strip is known as busbar and numaring don m. -> for one circuit one phase-wine is taken thom the bus boar through a fuse and neutral is - taken snow the nutral link. of the sub-distribution board are employed is the building is large and the no of Load is mone. To sade cable and to prient voltage ni -> The no of circults and sub-circults are decides as per no of load point to be wine. M.DB afety Energy meter. distribution sub-main main board distribution (bishribetton board) Traces yetem of wining (tree) to confroduction to metale rentino of electrical energy in building. The this system smaller branches are taken from the main branch just like a tree. This system of wineing has following drawbacks, in the voltage across an the lamps doesn't remain econiel a propositive some is no ornor out provide with a till SUPPLY "The load to the last brasies will have list derice wolfage across them. Aproon this A number as soight one ignorned in every as and letalusty the hogal of mover group the sail and to in fuses are scattered. HI fault repairing is not so easy manufact

pated



(Luch- 2 regen of online

Methods of whing

There are a methods of wiring. such as cirioint Box system (Thee system)

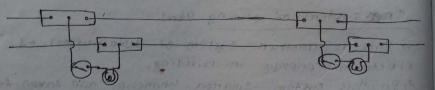
1) joint Box system

connection soint bases on means of suitable

of wire on cable.

The disadvantages of 1-section is that the no of 1 connection made in wining results in weak, is it is not property connected.

- It is temporary installation having low lost.



Loop-in system

tonnections for Appliances for parallel.

or some conduction are phase on line conduction are looped either in switch board on Box and nutral are looped either in switch board on from light on fan.

-) The line on phase never be looped from eight and fon.

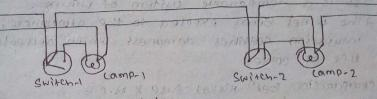
Advantagel .

beyolders for our rouged thiolit

- The faults are easily inspected

Disadvan Agges

The length of wine and cable is required more and voltage drap and power loss 10 more



Types of internal wining

There are following types of internal wiring are wed (1) cled wining

til) casing copping wining

(iii) crs on TRS wining

(iv) Lead sheathed on metal sheathed wining

prinice bybood w

ca) surface conduct whing (b) concented conduct withing.

Clear wining (c) Frenible conducte wining

In this system of internal wining the cables are supported best poncelous clear somm above the wall on ceiting ... I so not at company

7 The creat are made of porcelain in 200 houses, the main part is base which is grooved to accommodate the cause and cap is put over it.

7 After placing cable the lower creat and upper cover are somew on wooded plugged guitties. which is previously fixed into the wall or ceiling at a internal of 30cm to 60cm, apart

7 The screw used one of size 38mm length.

to svoone are air be blaced in one groove of the cleat.

The cables which can be used in the system of wining is very on puc cables. Advantages is out with the property with

- It is charest form of internal wining. The installation and dismetaling is easy and quick. -> The inspection, withernation and addition is made easily

Disadvantages.

7 It's appearance is not good cooking.

7 It is a temporary system of wining.

ine wines being exposed to the almosphere , the insuration catalies dampness which decreates the life of coole:

(3) comparision bett kitkat tuse 8 M.C.B.

fuse

The fuse wine melts on exceptive current flow.

-> The fuse wine available at the time of newiring may not be at standard Mating

excessive overload

has to be located amorgest other asive walts in more to

> 7 14 Cheapest source of PROTECTION SO YOUR OS

MCB

-> It openates to cut off the ckt even on small avertioned authory

7 These are available in Standard Mating and We have to kept neady on demand.

714 Meits on sol-1001. of the operates on just 54-154. excessive overload.

The fused huse wine of the switching know provides dinect indication on faculty

tud snow it tees noting some but it is beariable keeping ties per sent ellow out to the present and self is oncern protection in view.

wooden casing capping wining.

of in this system of wining the cables are either VIR OR P.V.C. OR DAYS Other Countained cousie.

-> The cashing coorsist of "" sex groones and . It is covered with the top by means of neclargular state by crowd is known of came width as casing.

-Time screw used to the the capping with caling it of 13 mm x mm wonder screw.

7 The distance beto the two screw is of 150 3 rwo on three cables of same polarity nos into one groove no opposite polareity cable one non in same groove

-7. The coeing is exercity praced 3.2 mm apart from wall on celling by means of poncelinin distance Pieces of thickness not less than 6.50m in order to keep the caring day of the back. of the wooden apidis on which the consing isserters by means of 32mm x gomm wooded screws are titted juto malls ou ceiling of juternal dot exceptions doen. for sises of corging copping upto 64mm and not exceeding 60cm for size more than Gumin aller as somering Addintages sugar some book og took turk

- -7. Et is chip in wet as compare to conduit system of esiaina.
- 7. As the prose and nutrious are pared in sepanate groove " the shot cut, chance is might
- 7.14 is easy to install and rewiring is Economical Disadvantage . The said to day to a service
- A there is a risk of time so it is not used where there is a risk of fine nazard. - > 21- man't be used in dramp places.
- The caching is placed on wall which is not looking 10 good, goods had not have a series
 - C.T.S. ON T.RS WIRANG ON BOXXEN HAPE Of wining
- > It is suitable for low vortage installation in mosidensial on in office building the cable are contied on the sealon teak wood boutten which is Bonish cooled and thickness is not less than (30 mm 1 - may 1) Mars 22 2hard 19 smarrist
- The Batters are timed on ball po woods of amoles Plug at a distance of 30 cm & socm apart.
- e.T.s an entire control and some some some OR T.R.S. Hope.
- I The wines are placed on the boutten by means of link chips which is already timed on the batten with small hails.
- ->. width of the bother depends upon the op of conduction councied on it.

Those one various bastern sizes like 3mm 718mm for two, conductor and james x18mm for 3 contro and 30 - 00,

The link crips one sined at an interval of law in case of nonizontal non and recim. in case of NEAHICOL RUNS COMMENTED IN STORM 65

1 12/19/14/0 TOTAL STORE SHOW SHOT SOUTH

Advantages. + It is easy to install and unipertin cost. 7 st's appearance is suite good. com

-> facult location and facult ARMOVAL is due to wines one vissible. A THIS RISE IS SUMMERCHATICK long.

Disadvantages: 2 2000 1000 21000 2NA 200 1 7It is not suitable for dampwalls where the white sis exposed to soon and pain.

there is a nisk of fine as the wooden batter specation,

7 It is generally used in domestic commercial. on industrial wining except workshop wining. -> It is used for low voltage installiation.

Lead speathed on metal sheathed wiring.

I mad statistics in the 7-27 this system of wining the castes used and inscribed wines of the of the with an owder conserved of ground ordinary allow

2 The thickness of leads sheath 15 1 mm - 1.5 mm

FIT Movides against Protection, of meaning rejury dampness and atmospheric correspon

ATTHE BUSIES are Placed on the teeth and wood bassen some as small or bassen which me

A the outen execution of the lead its connected with exceptions to present the read shoots becomming engetalany live.

The earthwine made to usu preside to time around with coole With the 1891's many and

Advantages

- -> It can be used in places expose to sun and rain and damp places.
- J. CH'S life is long it tropper earth continuty a movintaria. Throughout.
- 7. It provides moteration against mechanical injury better than that TRE wining.

- Disablantages, as ten himme tuber sollies FI is costlien than TRS wining.
- 7. It is not suitable for places where chemical (orchosion many occurre, not months and all
- It Proper earthing is not done, the insulation is domaged and the metal sheath get alive and give electric shock, some

Application

TIPT is used in places expose to the sun and rain provided no joints is exposed. It also essed in domp places, which should so conduit wireing and is a spream by the telast

I In the system of wining the wines are placed inside the still on pur pipe known as conduct. The conduit wiring are 3 types

insurface conduit.

(i) Flemible condult.

(419 conside conduit.

suntace conduit whing.

7 In this system of wiring conduit is placed on the surface of the wall by means of conduit shaddles 7 This system of wiring is applied in industrial wining. This system of wining is not use normally in domestic wining because it spoils the beauty of nouse.

7 The minimum size of conduit 1's 12.7 mm which is not normally wed.

7 The 15mm, 20mm and 25mm are commonly used in housewitting and where as some and above any 1787611 200 000 1-000

conside conduit wining.

- of logic and non '17 6 > In this case the conduit is praced include the wall on ceiling in plaster at the time of construction of hause,
- 7 Prc. cables are drawn into the conduit.
- I we auding should be brechercalled and wechanical continuous and connected to earth bubblish.
- I The anduit should not be have gauge to avoid extra cost.
- -> Gravanised mon pipe is used in industrial execution for power cut, where as ordinary conduit pipe of lite gauge and black enamel where as ordinary mordent Pipe is preffered for consid system of house wining.

Flexible conduit 27/10 20000 01 109/10 21 400.

second on babilions colors I The Plexible conduit on pipe which an be bent on twist without arange it's time and diameter

to run typiants the snaight run of reigit coodest is not possible,

The purpose of flexible andult to provide memoralizar Problection to colder been right conduit and machines, on other object.

7 The francisco conduit used for annecting ruight conduit with morchine terminals incase of wotor injuried" in case of wotor injurity estime when the see to be seen meters guitages rodustrial and domestic wining.

Adviso tages. in printer to motores sint printer

+ It busines combined busection adamst bine and mechanical wirting.

- lunger life.

Disodvantages.

7. It is courtier susteem of wining. To -> Highino skilled workmen is nearlined 3 Reprocement et dessective vine à alistement.

```
Application
TITIE mostly used in various and Plant tactoris
The areo suitable for damp situation and
  auso sulfable for workshop and industrial wining
  conductor wire carculation
  seen 111 page, or series to the
* specification of capie.
    A cable having 3 strands and each extraord of
  diameter 0:736 mm can be decimed as 3/0:736 mm
  The numeritor indicated the no of strange in
  Cable and dinomenation indicates diameters of each
  strand .... was your as a solid out it
* minimum size of cookington.
  -> The minimum size of copper conductor, for nonsepot
   is tomos on 1/1:12 mm, & atuminium condition
    for nouseword is is mm or 1/1.40 mm diameter
  The minimum size of scondendon for Power wining
   sen umm2 on 1/2 2 mm may be used.
* vortage drop a morning recommend to soil
  & Before deciding the propersize of capie to be
  used to a cht the consideration must, be street
```

to the voltage drop.

+ vortage drop (domestic) = [decraned vortage x2]+1

= 21. of decraned nortage +1

? voltagedrop don findustrial) draws

Grechaned nottage x5

special declared voltage EX: concorate the cize of the vine son a small-one consist of 10 eight points on 8000-att. The supply voltage 14. 5301, 20.HS.

Ans: decioned voltage = 230%.

Poven = 800 w, alsome coroci

Voltage anop = declared work x 21 = 230x2 +1= 5.6 volt.

From the conduction chat for the current 3:47 A we may select 1-mm2 on 1/1.12 mm dia pre insulated single come cable o of a connect up to s.A.

of A small house is to provided with single phase convection. - we total readth of refuse, grow word switch onward to exectinical points is yometer (both phase & relation). It the took in the house is only SA, determine the size of the conductor to be installed to the everyl meder and many switch, The declared supply northage taken of the main switch is 200 V

also decide the size of the conductor bot? Jeanes. F. bold & overers weter the severes weter is at a distage of ismeter.

Ans The permissible voltage drop = declared voltage +1

100 N50041=21

nessering to the conductor hable the minimum size of auminium complychon is 1.5mm2 on 1/1.40mm dio having covered covereding capacités of lot used for inetallation of energy meter 8 main Luiter. leaus caranate annis donathy ser

for energy table it is given that there will be IN drop atten every 2.3 meter for 10 A road,

voltage drop at 10A .. 40

vortage drop at 14 1931

NOTHORE drop at 5A= 40 75 = 8.69V

This size is not suitable as it is more rollinge down than the permisible value.

NOW consulting the next table wet's take none higher size of the comductor is 2.5 mm on 1/180 dio aluminium andur. This wine has current

consciping. capacities of 151A and workage of 2.5 m sen. IV drop.

un tage drop at 1A 2 75 X 15 - chart dist river aumont

30 , APM Conductor to Mills 18 Mills The nothage drop is still higher than the pourisible volkage drop therefore yent higher size of umm? or 1/2.24 mm should be used bett energy meter 8 main switch.

. ben capie to be justained pety realest bolk 8 evend a meyen. who total readth of copie, to be need ernal to nome to some - some - 20M2 for (both phase & nudred)

vetterent to the same topic is a copie size emis on 1/2. somm is used then vortage drop book and 27 As chart current = 30

General Guideline

adjustable of approximation to again and Estate france and the trapper and compressed provide

General quideline for internal wiring

The cheneral invites which are to be kept in mind in executing the internal winting are as under in executing the internal winting are as under whould be place selected for installation of entergymeter should be pairly accessive to meterineader to match any provincy of household people as the meter

witenesses meder, more-switch and main distribution

reader with visit every month for reading

- my mosther brood capie is sometied for source
- withstornd the entire load in the building.
- of the conduction is used beyond distribution board in whole in the building of the same size ise ise is used auminium combined on time? for corpor conduction.
- (4) C.T. 1 acol on T.R. c Where ared for bouter
- who p.v. (. In su total wine one ored son conduit
- from the stoom.
- Ciss The height of moin switch is 2m on approximately
- other switches.
- above the from.
- (x4) the courty terminal of one 3 big pings and tocketh
- should not be less than the metant of the socket outles
- GIN THE COLLING YOUR ONE TO PO MOND SIJEWHEN THON

(M. The light wining for one sub-cat is 10. someth posts on . 800 watt.

guil to For Power wiring there are two points 3000 wall ton one sub-cxt is a from sur word asset

(AND IN SMG MJ. Wine is used as parthwine tou house wining beyond mainswitch.

(ANI) & S. W. G. G. I. wine one used newood make switch upto earth etectnode buried deep in earth,

(will) use 6.7. on copper thimbles are to be made where earth wine consection is to be made with main switch distribution board . etc.

(xix) The neight of the ceiling for normal residential build building may be taken as 3.5 meter and ton large halls may be taken as you,

(XX) the height of patter unusual peron, the ceiled is or smelen on 3 melen above the pere floor.

(xi) It the height of the seiling is allumed to uneder then the height of the horizontal non is smelen from froon on Ameter from the ceiting.

Sequency to be dollowed:

i) Drawing installation Plan

(1) symbol wed

(4) areambtion (") calculation of Load in Amp

(1) selection and reating of main switch

by selection a nating of main distribution board.

Wil car conation of Boutten on conduit pipe,

(hill) continuation of leagth of phase and untual wine

(m) calculation of length of earthwine.

(18) Preparing material list.

BOUTED on CTSTIRS wining! of the blow of a reside wood of size zuxnumers person, the moon is a required to be provided with a lamp, 1 tag, 1. trusseent telloe and 1 samp socket outlet . soach of the point is controlled las it's individual witch. march the location of the electrical point and draw the installation Plan also draw the wirring diagram concentate the total length of the while and othe material used and prepare complete material last ashine the supply is taken snow neighbour nouse, assume battern system of whiring. ms: - my to count od upon stant opini passing wit wellow primary bothod so typical water money come and lands one grows 70 ang mon 0.10 30 and and the properties of floors on LIVAREN SHE MOND 1943m2 21 (2022 1017 1 == 2.5min > Symbol used: (i) moun switch = (ii) switch board 100 SWIXCH = 1/1/1/ good or loans to consistence of we nim as prison bas comesos (8) (iii) fan - os courts dian to priton x consider in (1) BUID - 0 (4) 3 Pin plug socked-(VI f. L. Tube - I wood to contouring) (vi) phase while -(X) Regulator :-(M) goist single was switch - assumption or the height of the mann = 3.5 met 7 height of moun swhen = 2 meter. The 18ht of horizon to Tun = 3 meder, from ston a uneter I helder of they read thou glood I they know know

-> Cocation of maiorswitch know the actiacont wall - 0 cm 7 light 8 derbe point - from the crising = I med from coin 01. 25m. 400m \$1000

assumption at load

- 1 Fag = 60 Woult
- @ lamp = 1:00 walt
- 3 fluorescent tone = nowalt
- 9 three An plug socked (5A) = 100 world
- 3 Declared voltage = 230V.

load carriery carculation for determination of londudon

	arace 4	100 04	1 Rating	total waltage.
800m /	load load	load	60%	601
(5XU)m+	FAN	1 20	(00)	100
9	Lomp	1 100	Orace	No.
	F.L. 7.106		100	100.
	3 Pin PM		Tay I	1 300 watt

TO LOU PRIME - 4 Points in attage

From the above calculation of the food there are THE WALL OF THE PARTY C. M. Points and 3.00 worth. According. I, it rule there is a paroussion son I ext 15 to Boints and soowalt In this case He use 1 cht because the points and load wathage is in permissible limit hence there is no use of distribution box.

sexection of conductor size.

dechared nothance = 230V.

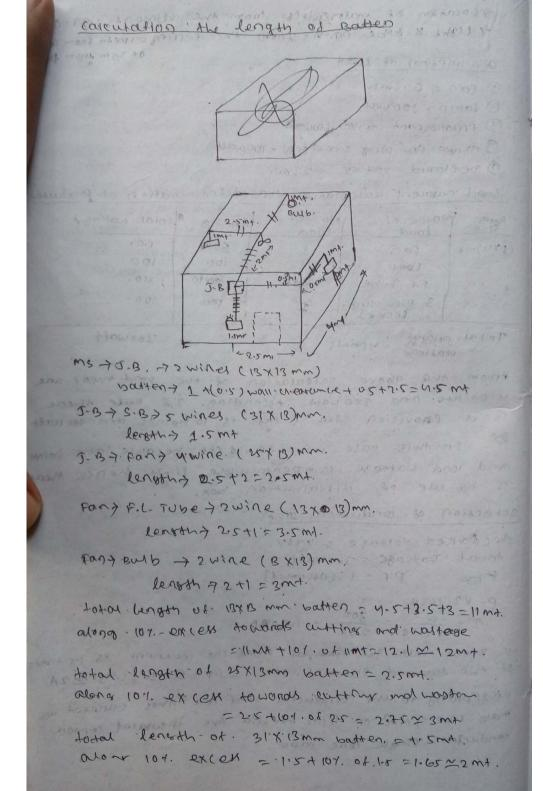
total wattage = 300 walt

P.F. = 1 (assumed)

P= VI COSO

T = VT COSO = 300 - 1.30 A. Marine To South we know must the time of short cut coursest is 1.5 times of the full hoad current, so I = 1.57 D 1.30 = 1.05 = 2A

nettering to the constructor emat for this connect we move use 1 mm² on 171.12 mm dia pre insulated copper conductor single come mable. 100 - 10 4 - 11 AR NOV + 211 12



```
size of batter 1
                 Actor benoth of buther.
  113×13)mm.
     (25 × 13) mm.,
     (31×13)mm / 2 2 mx. 1 2 mx
conficultation of Yought of Congression you not book
 & rutral.
10 13713mm , patted similes = 11,25=35mt.
in 25x13mm batten wwine = 2.5x4=10m.
in 311 X 13 mm batten 5 wine - 1. rxr = 2.5 mm.
total. leason of conductor = 22+10+7:5= 37.5 mm.
 allow 15-1. toward cuttim & vastage = 39.5x15 =450pm
the total length of phase 8 neutrol wane is 455mt.
Conculation of quetis organization dans
The total length of batter induding (13×18) m/25×13/m
and (31×13) mi is 11. +2.5+1.5=12mt. page
the distance bet two adjacent guttis = uscin.
                distince bet two adjacent guttis TT = 33.32
 no of gutis = total perith batten.
 allow 107, -extra = 33,33+3,30: 36,67 × 37. Nos.
 (a) culation of link chips
 The distance between two link clips is local.
No of link clips = Length of the Batter
                distance bet? two work chips
              = 1000 E1200W.
 for 2 wine the size of link clips is (1x38)mm
 used in 13x13/m bakten. The length of the
(3x13)mm batter = 11m
No of Link (lips 1100 = 110 90 tok thes
 for four wine 2x38 mm size link (Ups is used of
the length of 2.5m of booken (25x13)mm.
No of link clips of (438)nm = 250 12 = 50 no
 for five wines the boutten size is (31x13)mm and
 the link clips are used (1x38)mm. and (1x50)mm.
 Thus the length of (31×13)mm bodden is 1.5m.
 Therefore the no of (1x38)mm link clips = 150 = 1500
```

The go of (1850)mm wink clips = $\frac{150}{10}$ = 15 no The total no of (1838)mm wink(lips = 10015015 = 130 mos. Allow 101. extra = $175 + 17.5 = 192.5 \approx 193$ mos. Total no of (1850)mm link(lips = 1500Allow 101. extra=15 H.S. = $16.85^{\circ} \approx 17$ Hos.

Size of link (RIPS) NO OS LINK (RIPS.

(1738) MM 17

calculation of Eccin

According IF newer, 145WG G.T. Wine is used as earth continueta continuity conductor. The length of the ECC is from main switch to witch board socked = 1+0.5 (wall ollowing)

+0.5+2.5+1.5=6mt

Allow 15-1. extra =6+0.9

Total length of ECC = 7ml.

maderial list.

1026 K. T				201
SLI	Descelption	special cartion	- Quantity	unit
1	D.P.S.C. maiorswitch	16 A. 1250 v grade	1	No.
2	phase and Newhood wine	pre in sunated single	45.5	wt.
3	earth continuity	cone copper conduction	A OF A	22.5
	conduction	14304 Cr. o wine	A. male	mt.
4	Batten	(13 x 13) mm.	0.1.2	m4
100	(A) St. 2 glas street	(25×13)mm	3	MA
	(S) (S) (S) (S) (S)	(31×13) mm	2	m4
5	link clips	(1×38) ww	1.0.3	Mo.
	(0) x 10) 21 051	(1.420) ww	1.7	NO
Y	wooden Grutties	(38×38)mm at		197
	in chuding Balten,	bigger end and	37718	314
	Board, Junction box	(52522) www and smaller	= 22	No
	Tube linght and	end. with 6.5cm		
	But point, sealing	No no	off proto	a-17

8	Switch tombler type Plus socker certing Rose Teak wood round innerton 30x	5 A single how Switch 5 A, 100 wat 1 2 plates type 10 cm dia	1 No No No
.91	switch Board	(25 × 13) cm.	J N6
12/12	Switch Board	(10×10) cm	1 Mo
13	Lingle Holand		1
14	wooden screw for southern to fix with	Je ww	22 No
de ph	guaties a comme		goaldanour in me 4 80
15	wooden somew for board	010 2019	मार्थित । १००० । १००० ।
16	Earthing thimble		1 sed.
17	FOO regulator	satest not no	10 1 1 1 1 1 1 1 1 1 1 1 1 1 1 1 1 1 1
18		100.02 0.05 11060	As per
S. 1. 1. 19 7	concrete		nea de
	concrete	was to any and	Shoto and the state of the stat

noukshop himme

- 7 The power cinquits are require for heater, coolers, Relaiginator, Ain conditioner and other similar loads.
- ? Power circuits are also reactined for motor, generating ventilation equipment, maining tool and other large loods.

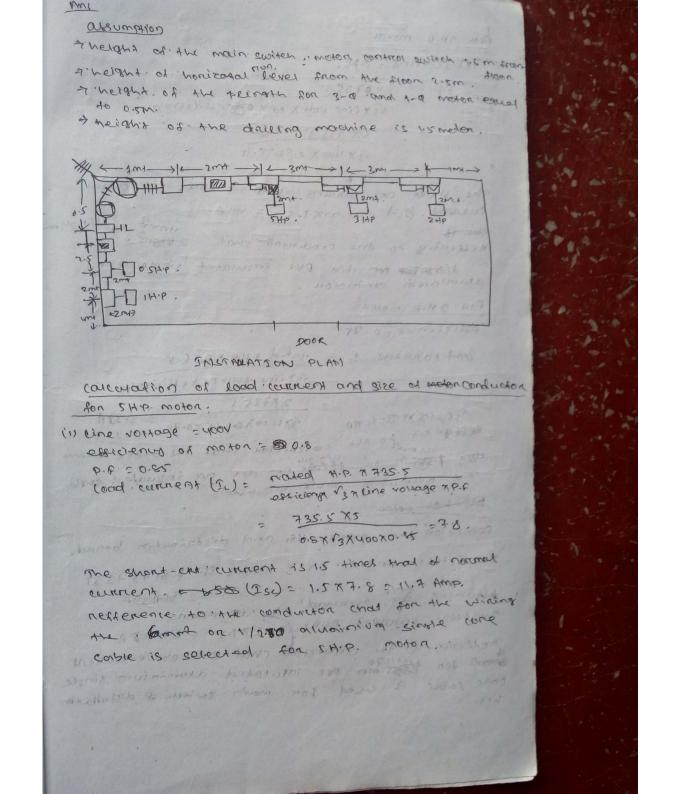
- Important rules more to resisone and policious All + Looping of conductor from one motor terminal block
 - to the next motor towning block.
- 7 All the equipment used is power wining shall be
- of inon clad conductor 7 All conductors anow be completely enclosed is mechanically strong metal pipes.
- -> The armourced cable shall be used is under ground Power wind water some some mesong and
- 7 The single come wine wood for power writing to motor shall be enclosed is G.T. conduit of a
- 7-wooden guties on plus snow not be used for mounting of inon dad without control or distribution board.

Assumption

- Thisight of the main board from the floor ormal to I smelen is transported to the second &
- I height of the 'nonisontal non snow the Hoon earlay to 4.5 meter. timen brow unar or
- 7 depth of the thench is osm ors meter.
- I height of the plinth from pumpset o. smeter.
- + neight of the pringer son induction motor emap to o.smeter.
- in hours spring si 7. Distance of motor from two reariest wan I ornal to 4 meder. and to mile apple as the
- by A small workshop of size form & mx x you constituted It is required to provided there with the following execurical power connection for motor. The electrical costs of the e woter and , to we torned around mans
 - 1) 1 5Hp. 3-0 mojor for lathe machine.
 - (1) 1 3Hp. 3-0 motor for small latine maiching
 - (4) DI 2 H.b. Two four tou ou anyomatic , tool. wanted pointed goods 411 and machine.
- my I quiting machine drives ph a & Jeb 1 Hib motor
- w1 1 grinding marchine driven by a 0.5H.P. 1-19 motor
- prepared a complete estimation in the following. sequency. 1000 salepoon brongings congress.

- is draw installation Plan.
- (i) showing the location of machine main switch & Power distribution board, moter control board etc.
 - (9) so path of power wining to each, motor
 - 1 & single line diagram stoucting from energy moter
 - Charav wining diagram of main board including earth wine connection, showing connection of 10 and 30 energy meder, main switch, distribution booked.
- of selection of important material & as catculate the length of on wine, condud, earthwine - ell propare maderial table with sun specification as each item.





```
LOU 3HIB WOYOU :
   Efficiences = 0.785
            3×8735.5
             13 & rive nort & bet & offerirench
             · 37.735.5
               13× 400 7. 0.85×1.0,75
 The short out current is $ 1-5 times of normal
 CURRENT. (250) = M.99× 1.5 = 7: M9A.
                                    4mm2 or 1/2,24m
 The of
 restering to the conductor and 25 mgm of.
     Hospes mm dia pro insulated single core
  atuminium conductor.
  For. 2 H.P. : moton
  essicienus - 0.75
   lead current 12 2 noted BHEN 735.5
                     137 line with y P. F & efficiency
                    2 1735.5
    25 C=1.5 X3.33 = 4.09A BANOON DO. 95 70.75 = 3.33 A
  Restances to the conductor shat the above current
  tion + graph on 1/2.24.
  cone aluminium couple one used
  for to motor.
 solvection the manswith and distribution board.
 The total cuarcent in 3 motors is 7-81+5+3.33
 Actualog as antimoted as all motous
The +0401 coursest non= 16:1271.5 -24.187 A
wellenes to the cooplyctors chart for above counters
Somme son total mm eve insuraded aluminium single
trone capie is used for nown switch it distribution
60x.
```

Impordant rules.

The mas bold used for this pumpose:

I The leagth of sterible conduit for connection between for terminal box for motor 8 staton shall not exceed 1.25M.

is surface conduit system of wining is adopted don use of separate conduit for separate moton.

Efficiency of motor (Als umption)

-> The motor bellow 1849. 20.5 to 0.65

7 FOR BELO +BHP & 2BHP = 0.7 to 0.75

JEOU WOTOU PETO 3-2 BH6 8 284-6 = 0-72 400.8

+ for longe size of motor esticiency ord

standers for motor.

-> The stan-detta stander used with 8 Encluding

The stan-detta stanton is auto used for motor

beyond 7.5 HP up to 25.48 motors.

- Auto TIF starter is used above 254P. motor

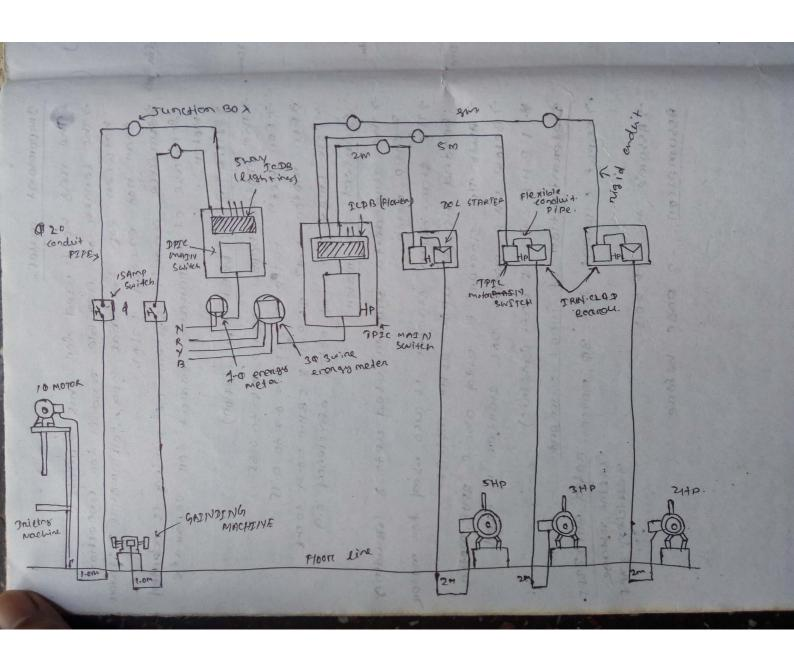
7. Below 54.P motor . DOL stander is over

* 1 BH.P = 735.5 watt c metaic)

Determination of input correct. TEAPON coursest for 30 motor = rated BHPR7355

-> Assume the PF = 0.8.

Assumption ... 2 page belone



```
eclection the nating of Tore main switch.
  The maxim enterest demand for power loads will be
  24.18 A. It is therefore suggested that a TPAC
  main switch of 45.A, 1000 grade should be used as
  moun switch. and so thereal are continued
  selection othe nating of tPIc motor switch.
  for 54.P. motor a repre motor switch of 32 Amp rating
  500 & grade should be selected. For ship and ship
  motor a TPAC motor switch of to Amp rating soon
  grade should be selected.
  concuration of heavy gauge condult PEPE of estimation
  for 3-0 moton.
  Por SHP motor Mulpron aldinario do de de
For Main distribution board to stip muton.
   11 mid b to horizontal nuns Int
  21 along the nonizontal Truncz mt.
   3/ horizon 2 al non to motor control board = 1 mt.
  4/ motor stanton bond to floor level = 1.5m4.
  5) depth of 8 trench = 0.25mt.
  61 along the treatment of
  71 kepth & of trench = 0.25mt
   & height of plinth = 0.5 mg.
   of fot all PSPE - $ 5Mt.
    for cutting and wasting to t. extrans
  from Midib to 3HP motor.
  o Total PBI 21 along the nontromal non = 5000, lake one
   Con sectal PIPP = 8.5+3 = 11-5m+ (1+5+1+1.5+0.75+002 beging
              4 PS 2 8 + 7 M + 7 M 2 + 0.25+0.5)
  from m.d. b to 2 H.P. motor
   21 along the horizontal non-sont.
   So told PIPP = @ 11.5+3 = 14.5m7. (1+8+1+1.5+0.25+2+
  total length of conduit = 8.5+11.5+14.5=34.5
   allow 10% extra for wostage = 34.5+104.08345
 There some total cumulait PIPE is 38 mt
```

catculation the length of 15mm dia enduit From the motor control board to someter (earthwine) For same Length of PSPR don 3 motory = 97 3 = 29 mt. anov 101 extra = 27+107. = 29.7 mt = 30 mt. concertation the length of flerible conduit for 25mm dia Alexander pipe. from energy meter to main witch = 0.5 mtr 1112 11 From mainswitch to distribution box = 0.25 mtm. from distribution box to conduit box = 0.25 mar \$3 = 0.75mm conduit mouth to motor switch 20,25 x 3, =0.75 mtn. Motor switch to stanter = 0.573=1.5 man Stanten to conduit moun =0.25x3=0-75 mtm. conduit mouth to motor territial = 0.25 x 3=0.75 mtr. total length of flenible conduit = 0.540,540.7540.75 allow 1011. entra - 5.25 tion. + 5.75 = 6 mtn contentation the length of wine for 54.p. motor leagen of conduction = length of rigid conduit of length of therists curches for stip -8.5+0.25+0.25+0.5+0.25+0.25 Denoth of 3 conductor = 1073=30mm = 10 allow 15-1, extra toward encess = 20+101: = 35 min. The length of Gmm on 1/280 mm dia conduction don the conductor 15 35mfr. for 3HP and 2H.P. muton. length of wine = leargh of ristal conduit for 840 and of out tools is 187 hot 2M.P + 27 (0.25 + 0.25 + 0.5 + 0.25 + 0.025) = 11.5+14.5+3 = 29 min. leggth of 3 conductor = 29×3 = 87 man. ONOW : 15%. extra = 87#15% = 100mta. The total leggth of your on 1/224 m dies conduction for 34.P. and 24.P. motor is somen. Colcumption length of E.c.C. & s.w.C. for 3 phas motor

length of conductor = length of 15 mm dia andult = 27 mm

0410W 154. RX Fra = 27 15 4157. = 31.05 22 37min

Total leng concumation 1-0 motor phase vorta Politiciones o

me short

Restoreing rating 1.5m on 1 selected.

FOR IH.P.

, conten

load . C.

short.

nether is

selection the

The total (

allow 501 - 1

nessening to

on 1/1.80 mm Severted.

serection the

The magn Of \$30 Amp of moin Switten. 31 action of 76 Amp 1-ware 10 9 trois swit

```
Total length of E.C.C. Of 8566, = 31mm/c.
 concentation of load countered and live of conductor for
 1-0 motor
                               major of a not
 Phase vortage = Mor/1/2 = 230 N
 Esticiency of the motor of = 0840.5
 DE 5.0.88 1 10.0.5
           Tood onwest = worked BHBX 432.12
                                ·NOITOX XP.FX essicien
                                      0.85 0.5
The short that ourself is 1.5 times, of normal owners.
                  THE THE THE PARTY = 5.6)
  Nesservings. to the anduton that for the above muneux
traving 1.5m or Ninown dia
 FOR 1.4.P. MUTOR:
  " croud ou bit = 0 182 , all a solo your so willing and
      load current = 735.5 x 1
     short ant ament = 1.5 x 5.35 = 8 Ame
  newsening to the and and for the order and
  nating 1.5 mm on 11.40 mm dra come pre insurabed
   arcianiantan wonder mars be selected.
 selection the size of conduction for mainsuiter 8 distribution
  The total coursest in two motor is 3-745-35= 9.09 A
  anow 501 for overload whenent = 6 9.09+ 45 = 13.63 A.
  restoring to conductor and for above carrier + 2.5mm
  on 1/1.80 mm dia pre insulated single come cable may be
   Serected, and is a man almost that o glass was another
  serection the reating of pront commain switch,
   The magn demand will be 13.83 AMP with the worker
   It is theresone suggested that a DPRI main switter
   of $30 Amp rating 250 volt grade should be used as 7-9
   Il action of reating of motor control 1st was switch
   16 AMP 1-war quiter with 16-AMP socket should be used as
    waters suited son to woon.
```

calculation for length of heavy gauge conduit Pipe	Ma.
of some dia for I-a mater.	may.
	SLM
+ 10an - 10 - 10 - 10 - 10 - 10 - 10 - 10 - 1	9
1 1 Clan Mila a	02
	03
(depth of thenen) + o. o (alima the order on) + 0.25	904
for 1 Hp moton + 0.5 (Plinath. height) = 8 mm	05
	207.5
1.5(height of plingth) = 11 man	ox
potati modi. 1	2300 5
total conduit = 11 man +8 mar = 19 mara	
allow 10%. exetrca = 19 +10% = 21mm	TOTA SE
were toug total rosty of some dip, conduit is structur.	
calculation the length of 1.5 mm? for both single	THY OH
there motor.	
total length of landictor = 2x total length of orderit	whist.
for to noton.	07
157 extra towards westers & withing	
calculate the length of 8-54.4. Ferine for 1-9-notion	00 + 80/
The total Length of andmaton = 27 Hotal length of cons	09
Pire Pine	607
= CNIPIC CKM10	10
- 4)-+m-	102 5
menesone total length of 85.00.11. conductor is 43.7-	11
caterar of sommation . florible and wit.	12
langer of framible comparis corons to met.	12
and to D. A top man.	13
distribution 20% to andust mounts 2:0.25 x2 20.5 mgs	13
and it mouth to motor solder -0.28 x 2 =0.5 mfr	1~1
motor scritch to anothis mouth co. 2582=0.5mtm	
conduit mounty to Approximal pay 50.3245 =0.3044	15 G.
derminal tap to total length = 25 mm	
autou 104. extra = 2.75. 23 mtr.	16 4
Therefore total length of Hemible unduit of 20 modes	17
passes 3 min. In leadly shows howers smann grantes and	1.8
	19

materi	al agalysis.		
SLAID	+3 MOOA Stellenan		
	Description specialization demonstra	on Unit	
0)	1-P.T. c main switch us A, soon grade 1	NI	
02	T.P.I.C MOTOR SWHEN 32A, 500 grade 1	No	
03	T. P. D. C. MUTOR Switch 16A, 5004 grade 2	No	
904	I. C. D. B (fower) for 421, 5000 gazde 1	No	
0.5	HORNIL BOURGE Conduct		
	38 38	marc	6
0%	conduit as esonies		
Fire \$	12	No.	8
	conduit hoppie		
1017 %	conduit junction BOX	10	
	CONDUCT SOCKER IN	The state of the s	616
	conject 2 pieces anduit	FOND	
Total Cont.	conduit saddel to bold to the	NO	
	cooduit with wall		1
	(q.g. conduit don corden (15mm. dia) wines doil ordinate to	30	
MASN.	conduit anesonies (ismm)		
07	conduit arresorres (12mm)	6 40	
	cundent benegg	3 100	
	conduit socket	5 Rio	
	Conductor source		1
09	tremisk conduit for	6 70	~
	30 motor (25 mm) dia		R.
10	J.C. D.P don mounting Dux 600	7 10	
	main switch J.C.D.P Power		
2 201	J.C.D.P ton mounting motor 30 x30 cm?	3 1/20	
411	Emiten & ctuber.	19	
12	The market of the service of	5 mAn	
	1- cone for origins warnoard 16 mms		
	ing ted arrange aluminium form on 12.80	35 mm	
13	P.v. (, insulated 1-core aluminion common on 12.80 moder for whing stop motor moder		
	(modure ton stores on your union on 1/2.24	100 mm	X.
1~	Same for 24th & 3th	75 mtn	
- 1	7.5. earth wine for both 1-0 and 8.5w.G. G. I		
15 (30 motor 1 2000 Califer 30 AMP	7 10	
41	months of D.D. I. (Wighting) main Switch	1 10	
16	T. (-D.B. (Walking)		
17	inched the 1-0 motor	5 Pop	
1.8	1-way switch & socked the 2-d mon some dia heary gause and wir for 1-d mon black enamed	21 moto	
19	heary gauge	8 N	
	order't arrelovier (some dies)	3 M.	
20	enduit bends in box		
	andrit sinchin box		

1				
	unduit socket			5 NOS
1	conduit saddle		Carinian	35 Nos
21 0	tuminium ander &	a wining the main	52 wws 04,1100	2 man.
35	I could have the bound		mm dia	led us min
23 9	nan sw		30cm & uscom	1 10
27		noton carien		
	8 sockes 862 1	to woted miss		2 Nas
25	burphite sit-		tions also the holes	2 00.
	trevible co	vidrit soon		3 WH
26	fining Iron	100	12mdia	Nos
27		isour o	150 mm long	
OLA O	both with not 3-9 8 standar	motor criter	so mm ders	40 Nos
28			sol Fisher and	
	dit' illimose	of earth wines	(nih mmzi)	Marker
4 4	for movinswit	en connecting	eknow tradoring	fo
			COCOCO TILLIAM NA	
22	board	diming. Switch	obes finished	100 No
	board	ding conduit with	to be deligh	100 No
	Plugs for weiter	firming switch	the state of	11 76
27	Plugs for weiter	ding conduit wi	th some long	109 100
30	Plugs for weing Plugs for weing Parthing set	ding conduit with wall with conte with wall	ap	11 76
27 20 31	Plugs for weing Plugs for weing Parthing set toution pla	dining. Switch ding conduit with wall with conce compa or to danger	ap ap	100 NO
27 30 31 32	Plugs for weiter Plugs for we	ding conduit with wall with conte with wall	alb mens Ador	100 NO
29 30 31 32 33 34	Plugs for weiter Plugs for weiter Plugs for weiter Plugs for weiter Parthing Sea Control pla Shock tree Coment co	dinning switch ding conduit wi with conce compa or to danger adment chart marete Sand	alp And a	2 Sex
29 30 31 32 33 34	Plugs for weiter Plugs for weiter Plugs for weiter Plugs for weiter Parthing Sea Control pla Shock tree Coment co	dinning switch ding conduit wi wall with comes compa or so danger adment chart manete Some	alp mens 4400	100 MOS 2 Sedis 1 Ho
29 30 31 32 33 34	Plugs for weiner Plugs for weiner Plugs for weiner Plugs for weiner Partition pla Shock tree Coment co	dinning. Switch ding conduit wi where companyon or so danger atment chart marete Sand	alp And a	100 Mos 2 Sali 1 Ho
27 30 31 32 33 34	Plugs for weiter Plugs for we	dinning switch ding conduit wi which conce compa with conce compa or do danger adment chart manete Sand	ap ap	100 NOS
27 30 31 32 33 34	Plugs for weiner Plugs for we	dinning switch ding conduit wi wall with conce comple ne do danger adment chart manchede Samo	alp alp	100 Mos 2 Sets 1 Ho
30 31 32 33 34	Plugs for weiner Plugs for we	dinning switch ding conduit wi wall with conce comple ne do danger adment chart manchede Samo	alp and	100 MOS
27 30 31 32 33 34	Plugs for weiner Plugs for we	dinning switch ding conduit wi wall with conce comple ne do danger adment chart manchede Samo	alp alp	100 MOS
30 31 32 33 34	Plugs for weiner Plugs for we	dinning switch ding conduit wi which conce compa with conce compa or bodanger adment chart manete Sand	alp and	100 NOS

SO MICE COMPECTION. The overhead line on cable connecting the supplierce distributing to the consumer's primises is called convice conjection, The convice connection terminates at the point, where the supply conduction entered the metre

Metheboard on service board.

The service line is provided even kirkat tuse before asken to coins stong not not smeren such at the the cogains entra high vollage on line sunge. The board on which the cut-out nutricul link and the metre ane sixed is carred service board

service conduction.

The service connection are given either by home conductor from rearest pole to the consumer primises or by weather proof able of almainion or coppor ? The size of conduction depend upon the Load of the consumer, and distance upto service pore for voltage drop contination to determine connect cise of the service conductor.

Auper of service connection community

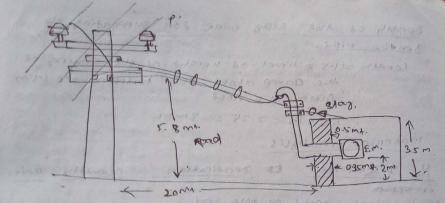
The service correction are of 2 terper. inovernead service connection (1) underground sprvice connection

TABLE	Acros 1	Along.	ELse where.
voitage	1	ALONG	ELSE WHERE
LOW and medium	1 AMERE, S.	5.49mt	boundary sould
for wan voltage.	6.1mt.	S.79mt.	1 100 00 00 00 00 00 00 00 00 00 00 00 0
For Low, medium and wash voltage upto and including 1144	777	TODES OF WAR	3.965m4 if
Above now	200	1 02	5.185 m4 Plus 0.305
FOR extra high rolle	450.0	1 71 × 40:	for every 33h

Of prepare a list of material for a service confection son a sing of single stoned building out 2300, 1-0 load of 5KM, This supply it to be taken trans the nearest pole situated at zom distance across from the building, draw the sorvice connection diagram and material selected for Proper epectorication. Am! Given data: connected load = 5 KW SUPPHY VOITAGE = 230V distance = 20mm Cocation: = Across the Road. ASSUMPHON . height of the building town the ground = 3.5 mtr. neight of the overhead onbie = 5.79 × 5.8 mtn neight of the energy meter 2 2 mtn from the floor As pen the R.E.C. specification service support is G. F. PIPE of 20mm dia bend at the fought top Los Catalation of load current. DA runners concuration & serection of carge Vortage = 230V. 37 1 1 10 100 popular 20 00/10/2 2/1 P.F = 1 (assume) management becomes (considering) P=SKW. P = VI COSQ P 5 × 103 = 31.74 Amp diversity factor = 601. because all the electrical points installed in house are never weed at onetime 1 = 21.74×60 = 13.094 A. To meet the present good nearlinement and provision for tuture requirement in event of expansion of building and any other electrical points in the existing building son of overload may be used, on the short-cut surress is is timed as normal value .

nettering to the conductor exact for orbove current.

Rating umm? or 12.24mm dia pre insurated twin core
atmusion cape is used.



calculation the length of G.T. PIPE. of sommidia

service pipe length = might ground creationer + too clearance and bead + wan thickness - might maker of meter board branch the stoom

=5.8+1+0.35-2=5.15 mtm.

caremation at leagth of support of GI. B 8 S. W.G.

The Length of & s.w.ln. G.T. wine = s.pan length + 24 sag.

-20+ 0 (000000000)+1+1 = 22.4 223mAr.

canceration the length of weather proof color.

spon length + 21. say + service pipe line +man chars + 1m. as the pole + 1m at the service pipe

charamore + meken charance = 5.15-1 +0.5 = 4.65mm.

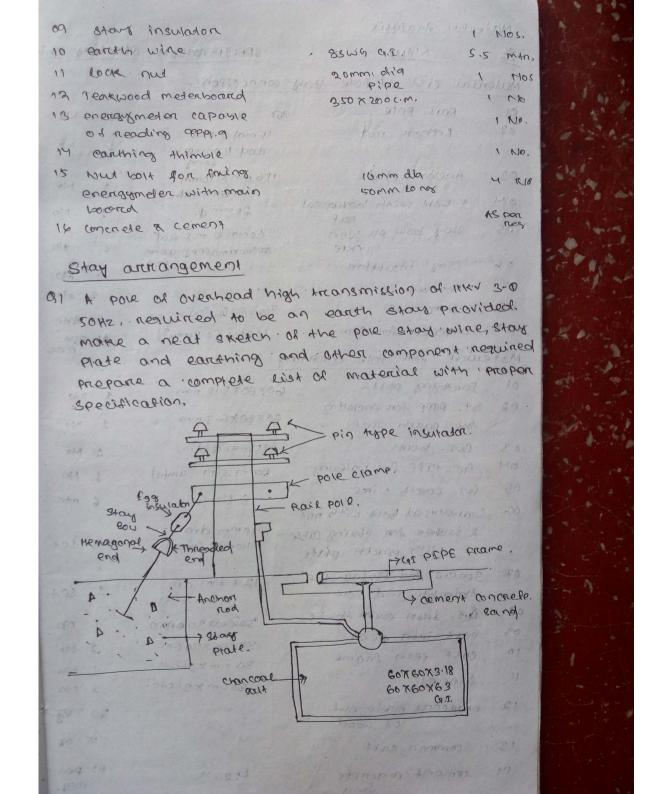
Extra 154. extra = 4.65xp.15= 5.35 mtm.

concernation arminism crips for bracking service

com sensition of control of contr

The total Length of aluminium wine resulted for lip = 102 x7.5 - 765 cm = 7-65 mar a 8min

Length of the start wine for supporting the
Service Pipe.
leadth = 1.5 po times . 08 hershit . 01 the sining of
the champ above the burioking sie is in
from the noof.
= 1.5. × 1.5 = 2.25 x 3 mAr.
material analysis.
No Description SD. Decitionally active out
at the standard of the same
of clamp to a beonen.
wine at the pole end and the set
De port meth out and
And A work of the Court
63 Hear wood board 2 100 x100 cm 2 No
Poncelain lugge 18A, 250V RA Set
05 wooden screw for umm diax
orging kithray for s. s. was 10 mg and 10 mg
FOR Spon length: 1/1/ (worker contra) a too
of G.z. beared wine at 85.w.m. 23 mars
Service expend
02 heather proof could the minimage 28 months
Capie.
03 aluminium cities 7.5 cm. 1.02 Nos.
at the service supports.
。 "我们就是一个一个一个一个一个一个一个一个一个一个一个一个一个一个一个一个一个一个一个
Con look 1 sep.
OR CATALON STANDER STAND STAND LESS OF THE STAND SON
03 PIPE Clamp to fix the service construction
Start wine & for sined 2009 100 Man No!
the beanen wine
on Pipe decolode domm
of bolt to bolt the conduct stia 15 modia 8 NOU
20 WW 00100
06 stay 7/10 swig 7/10 swinz 3 mts
of stay know
08 stary read 60th 8 2 1 F 2 2 2 2 2 2 2 2 2 2 2 2 2 2 2 2 2
Stor bulle & Story



SL NAME	abecaeacha so M	Quantited unit
Moderial eist of Pole show	y connection!	2470% (1600)
OI ROIL POIR	or antr	4 00
02 Aronor rod	16mm a m.s	with the
	mod 1600mm	
03 Anchor plate	120 west 120mm	Mo No
or 1.6011 with henogonal	20mm.o	Maria Mo
05 stay bow on turn	commo m.s. nod	1 310
puckle	approximately doom	
as Stay insulator		ino you and
07 thimble manner	WIN boshusus so	2109 1 HO?
0.000	7/8 5020 0.5.	8 antr.
09 concrete for stony	1:2:4 (0 5 mt 13)	As pen
Material for pole conth	tog. Potetions form	Reg.
are pure porta tomostorias chia	tells magain in	shorom
of farthing plate	60x60x3.18 mm	1 110.
02 G.T. PAPE for enclosing the earth wire	60x60x6.3.mm	1 No.
03 G.T. bents	15mm aldia)	a Mo
OY GE. PIPE for wadering	gomm dia (umpa)	1 10
en contact wine	8 5.00.6	6 mpr
of Gavanised bold with not		
g washer for fining cab with earth plate	de form dia	1 sed
or sonew for timing the	12.7 mm dia	
thimble and bolt	(12 mm Youar)	1 set
08 G.s. IRON cover thimbe	30 2 mg 30 0 Amp	2 00
or east inon avoir	, 30 cm x30 cm	1 00
10 casi inon knows	30 cm x 20cm.	1 Ma
11 funnel.	300m x 300m.	
12 crancoal mode out	!	२० ५
13 common sout		15 48 (
14 cement concrete	(:2:4	183. per
gand		

overhead line. . The following point should be taken into consideration while innecting overhead line () The voltage at the tail end of the line should be with in prelitibed limit. which are (a) 151. of the declared L.T. vortage and (b) ± 12.5%. of the declared of the H.T and E.H.T voltage (1) It should be mechanically strong enough to withstend strick during adverse weather cond? where ever required the stary wine should be provided as proper angle (1) continuous earthwine of proper size should be socially earthed at the sub-station is to rear or along the noot of overhood line for reasons of salety the pole after every 5th span should be provided with earthwine connection. The joints of earthwine should be very carefully made so that the earth resistance is sero-all in All non-current metalic ports used in overhead time are to be solidly connected with earthwing since evenus 5th on 6th pole is independity earthed The attachments of the pole enough be solidiur connected to pole. with a creatorice of the conductor from the ground and additining building exound be in accordance with I.E nule 77 and 79. (Before toble) (vi) Above : 16th of the pole is to be buried in the ground. In the case of normal coil condition will the cash of the norm the depth of the pole in earth is subject to condition of soil in earth. rie it soil is hard the olepth can be reduced. Wy for every overmead line of 6.6km and above. anticlimbing device and danger thate should be provided.

enited the overneed line pakes above the road, Rolling, line, school, park, plans ground on the place for public utilities the grand were should be provided as per specification les down for each of the above place.

With cook support the conductor should be bound with insulators with the kepp of binding wines so that the conductor with the sond wind presum of the conductor with so used.

of Isobating the fauty Area.

on the top of the pole in snow bound area

Possible for this purpose, the span of the line should be on the

(xin) The sporting been the conductor should be mainted as per table below.

SLA	working 1	sparking be conductor formation / sparking bound			
100	Northage	vertical formation	istomost poprosinoti	308 BONDER Struck	
33.3	(or tension	38cm.	we.cm.	tormulos.	
2	6.6KV ON	76.Cm.	1.14m.	30.5cm.	
3	3344	1.22m	1.23 m	61.cm.	
4	66 KV.	1-26-0	3.23mt	76.cm.	
5	110KV.	3.13 m	4.96m	Am £ 0 - 1	
6	1 132 KN	3.66 mt	4.87m7	1.30mt	

(xx) The structure of pole should be such that they must be machanically strong with packer of safety to 2,5+0 3.

L.T. Distribution!

prepare the moderial estimate the LA distribution system for a distance of soomer took in 3.0, of wine system. The spon length is warmen use to A.A.L. son the distribution of total lood son toke to so consumer. The split phase conductants resulted for street light provide a on each of the pole system. calculate the size of the pole system. calculate the minture used for foundation and point, the amoste of deviation is 30 for both deviation point.

Of deviation is 30 for both deviation point and another and one per 0.85; Each pole must be earlied and per our R.E.C. speculication use R.S.J. Pole, at per our R.E.C. speculication use R.S.J. Pole,

Ans
Criven data 30,5 wine system.

distance = 800 mbr.

Gran Longth = 47 mbr.

Load = 75 kw.

anume voltage = 415 v.

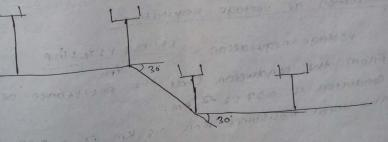
of consumer = 50

deviation point= 2

deviation angle= 30

street eight in each pole. cuse A.A.C. in distribution,

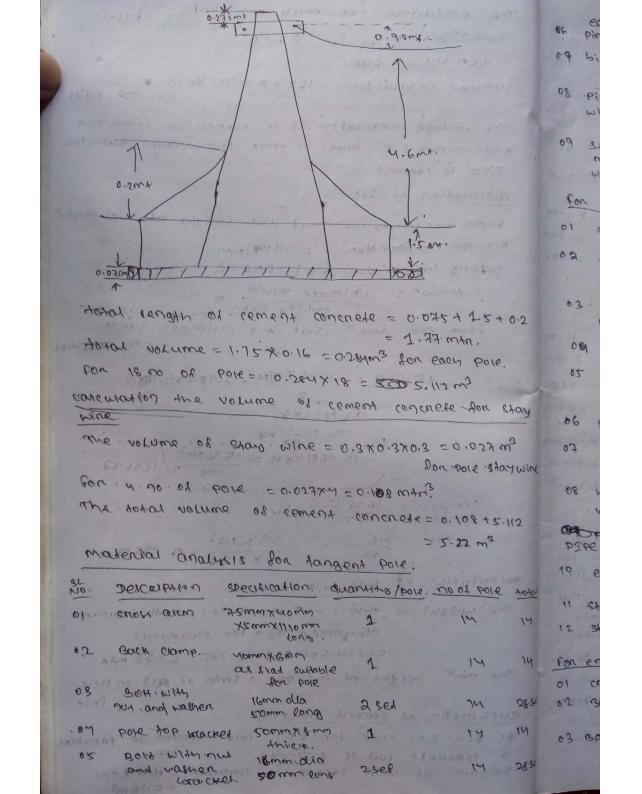
no of pole = total distance = 800 - 17.02+1=18.02×15



```
foral, teution bount = 1
                                                      The Re
   so that total tangent point = 18-4=14
                                                       I TE
   For contantou, of today concrest and serection of conductor
                                                         Von =
   size
                                                        VOYTOR
     W72879
   V= MI. For (allume)
                                                        The W
     P.F = 0.85
                                                        451. a
     P= 13 V, J, COSO
                                                        Size
    75×10= V3 X415-X 1, X0.85
                                                        caleu
           BX415 x0.85 = 122.75 A
                                                         from
                                                        Per K
As per R.R.C. Specification for the courten't ratio
  Of 122.7 A we many select 100 mm2 on 7/4.39 mm dig
                                                         Souted
  AA. Conductor for phase where and in 3-9 & stem
 the nutral wine ic. the half of anon section of
 Prose wine . so that we select to somm? on its to
 dia AAC conduction for nutral wine.
 confedion the size of conductor for street light.
 no ext poles earnes to no extreet light =18
 ansoming sodium vapour temp each of to worth
  Total wattage = 18 x 70 = 1260 watt.
         P=VICOSO
          V=240V.
               24070.85
  minm size of the conduction for street eight asmi
                                                        car car
  on Horamm dia A.A.c. 15 used.
                                                         The
  concentation as voltage regulation.
                            DRICOSO + 1 XL 2 100
       voltage neguration = -
                                                         The
   from the conductor that the Resistance of Phose
                                                        mica
    Conductor 15 0.27-52 22/4m
                                                         AS.
   The total Resistance for 0.8 KM is = 0.2752 x08
```

= 0.22-01-2

```
The Resistance pen phase = 0.2201 = 0.0733.2.
  VON = 415/13 = 240V
  Voltage regulation = 122.7 × 0.073 x0.85
                                     HO0= 000 3.171.
  The voltage regulation is in permissible limit rice
 +51. a. perc. I.E. Rue, so that the avove conductor
  Size is connect.
  concentation of sog.
   From the conductor chat the weight of the condu
  BEV. K.W = 500 KB/KW - 0. 50 KB/WHU
   society forcion for R.S.J. Pole = 2
       tension = Utimate strem o
satety foctor
     from the ander . That the withmate street
      · 1000 1002 PARSON & 21 018 21 -1 = 2000 =15-96 HORAKINI
           TEURIOU = 12-40 Kalvi I de Katello IV.
     1.45. = 15.96 NBN = 15.96 NB 1624.57.
       tension = 1628.5 = 814.10 amount to hot with
      308 = WL2 = 0.29 × 472 0.098 M
  carcalation of pole height manage animodes
   The height of pole = min plantation depth tonound
                   clearance + sag + top. clearance.
                  =1.5+4.6+0.098+0.275=6.473 min.
   The min's het ght of the pole = 8 min of REI on P.C.C.
                         alle and naday pro son Pole,
   concentation of coment concrete
  AS PER I.E. RULE for R.S.J. Pole should be provided
    a concrete pool of 10.075 who.
 The one of cross section of concrete = 0.4 x 0.4
```



	e	outhing load.	fracture.	Benger.	3	ornan.	
		n. there insulation	4-201100	5,1110	14	70.	
		india wine for	conductor	2009~	1	2800gm,	
		ith complete	PIPE OF	5.2 W 776	2	3 No.	
		treet light fiting made of one where complete.	8 Mose	From July	ised 1	y use	
	for	angle motal lo	cation.	had p	Winner	AN A	
	01	cuon aum.	1110mm to	nd wkzww d	i komit i Misa kili	5 A WOT	
		Back clamp for	Homm x6m	table for	1	2 4 No.	
2	03.	BOLA. WITH OUT	1. 6 men. of			2 ysels	
	089	Pole top breache	4 20 mm X	8 mm thick.	7	2 2 1/01	
-	65	BOH WITH AND. 8 washer for bracket.		Long.	2 Set	6 45eff.	
xy	06	salkile insulad		401611)		20	
	67	u clamp and . 3	comp mi	s crows down	amolh.	2 20	
wine		bold with out of			10	2 20	
2	PI	be earthing hi		ON S-2 W P	ensak	2 2 serm	- 1
9	19	earthing lead	8 8	mer cut wh	re 3min	t 2 25el	
7070	1.	stacet light sitio	6.	andia la	JANK MAN	2 2 2 2 2 2 2 2 2 2 2 2 2 2 2 2 2 2 2	1
19	1.2	shor wine wil	the complete	7/3.15 mm ompo	AL WAR	aut.	
14	Fon		#5 m	72	~	2 UNOI.	
28		cross orm	CL - 100	11.1.0 ww ro		2 upon	
14		, Bolt with out work	N Llas	an dia 1500	m de	et 2 steak	

or pole top Bracket sommismm thick. 1 2 2 May
of Bold with nut and 50mm long 16m y 2 & 1000;
OG CAPKIO insurator LT & 10 2 20 Mg
OT CAR CONTRACTOR OF THE CONTR
de solt with nut and 16mm dia somm 10 2 20
09 mins mallines and
proper of primh.
16 earthing lead G.T. wine of & sw. 1. 3 mAn 2 6min
11 streed light ditting 15el 2 28el
12 Stay wine with complet. By wine 7/10, used 2 28et
accesonies, as small hours of the second
Other Materials.
18 18 Nos
02 AAC for theras 50mm 0.8 2 wine 2,14km
· DS AAC for thuran 50mm² 0.8 0.8 Km
on AAC for street 25mm 0.8 0.8km.
05 Red oxide point. Aspen new
06 Aluminium onede Aspenses
07 cement concrete sand 1:2:4 5:22 m3
68)
of prepare and estimate and H.T. line for a distance of 81km wing A.C. SR. conduction to
transmit 300km load ad et. 0.85. in 30 11Km
electric presecure. The span 1s 107 mar. This
may be I deviation point of 22': concurate
neight of the pole and no of pole defermine
the size of conductor, voltage regulation of the
Receive and vollage According to 1:E. Rule
contentade the sag auxomins wind zone 75x87m
assuming Reactional 0.31.2 Per KM and
Prepare a comprete material chad for
above purpose.

```
Gives dala
     30, 11KV, H.J. Line
         distance = 8 Km = 8000M+r
          voltage = IKV = 11×103V
        DOMEY = 6 = 300KM
     Deviation angle = 22'
      periation point =1
        P.F = COS Ø = 0.89
        Span = 107m41.
       Mind 2008 = 32 x0 1 m3
        Reactance = 0.31 22 (Km.
categulation no of polel.
  Total no of pole = total distance
                       span (e) oth
                   = 8000 +1 =75.7 ~ 76
  For double pole structure there are 3 entra
pole nequined
So-total no of pole = 76+3=79
 According to the R.E.C. nue standard $ R.S.J.
 Pole 12 used at double pole structure and P.C.C.
 Pole are used at tangent Location,
 The total no of pec pale = 73
  · RSI pole for double pole structure 26.
 carculation of load ourners and size of conductor.
     P=300 NW = 300 X103 W.
      N= 11KN=11,000N
      b=300×103=13×11×10×2 ×0.42
           12 = 300×103 = 18.52 A.
  From the conductor chat for the current rating
  DE 18.5 He may select zomm? on $ 2.11 mm dis
             1 × 08 . 1 = FAX 8 STA 2 PORT 193 TO 40 K.
   ACSR. Conder
```

```
concuration of lag.
   weight of the wind prekure = 75 kg/m2
 from the conductor shat the approximate diameter
 of the conduction 6.33 mm = 000 6.33 × 1032
 - total wind pretture = 75 Kg/m2
     total wind pressure = 75 kg y 6.33 × 10 m
                                                       VOHOR
                                                       U es
                       = 0.47 K96/m.
 From the conductor chart weight of conducte -
   NET MEIGHT = LAB 4.05
                                                     not of ion
                 6.000 + No. 472 + 0.042
                                                     voluma
                                                     As pen . T.
     tension (4)==
                                                    - Provided
from the conductor and the diffinate strangths
                              = 7-61 × 103 =775-7-4000
 Tension = vitimale strength
     Safeto factor
Calculation neight of Pole.
                                                  Star = 0:
 height of Pole = prantation depth + ground reasone
                                                    Maderial
                 + Lag + top dearance
                                                    SL NAME
               =1.5 +4.6 +1.75 + 0.27 = 8.12 ~ 8mmta
the standard like of polo 8 min 11 well
                                                    01 P.C.C.
control for Receiving est voltage to.
                                                    02 R.S.J.
     (1 1 (om)
                                                    03 Nichos
  from the conduction and the registerice at 20'c
                                                        for 10
                                                   04 gray cro
 15 1.39 52 6 KM
                                                       double
  total Resistance for 8 KM = 1.39 X8 = 11.12.
```

Reaction (2 for exm = \$0,3/x8=248-2

The vonta So the at THE V Total w MOYON . NO FOIL 79 concentat The vol Total von rotal vol tange

Maria Maria

```
IB (050 + INL Sing = 11×103- 13 $18.57X (
                              + 5-M8X0.250)
                                         1947 014 7 3:184.
 The voitage regulation is in permissible climit I 1201.
  o to son H.T. one as pen fit must be
  So the above conduction size is connection
  volume of rement conciele. morning dis
  As per J. F. noue for p.c.c. on R.S.J. Pole should be
 - Provided a concrete Food of overymen.
      The onea of more section of the concrete pad
                50.470.450.60m2 hors paidtand
    Total height of rement concrete = 0.075+1,5+0.2
                             10% (0 1007 10775 M
   10+01 . noture = 1.175 x0.10 = 0. 2801 m3
 FOR 79 POLE = 0.284 X79 = 22.43 mg
   concentation the volume of cement for stay
     The volume of staywine = 0.3 x0.3x0.3=0.027m3
TOLAN VOIUME Of 6 SLOWE = 0.027X6 = 0.162m3
Total volume of coment concrede for both pale and
Show = 0:0161+22.43 = 22.6 m3
  Maderial list.
                      3 Pearsicasion genities no al gamities.
   NO NAME OF 14em
  01 p.c.c. Pore for
                        8 relyes
         Hangent rocation is feel that standard
                         8m+11.
         R.S.J. POIR
                                                   73765
        A; cuors our
                         42 × 810 was
         you , tough ent . cocartion
                                            2 double 6 MOS
                          My Man ON 125
   O. Y. SHOW CHOSH OTHER . GO ?
                                            Pole Structur
        double. Pole structure ms chamel
```

= V3-V3 (Ici Ra COSO + Danke Siap)

as rackdamb your, (20%,8) mm 7 \$ \$3 83 800
CHON ONE
washer 15 mm land Set 73 146mm
or bord within our own of: bounding the root . Eo
hacher gram & some love sed 3 12501.
08 Pole top bracket 50% 8 rom \$ \$ 73 73144
for tangent location is consumer of persons and
told man de man lead Po
washer sur sole for somm look.
108 Pin isulaton. 11RV. 64. 3. 73 219
11 descingulation 11 HV not sure 6 2 de 18
12 Pipe coughly set with what bebe of the popular
Complete accessives 140mm dia set struct 600
13 Continued (84)
14 stay wine with complete 7/3.11 mm. dia. 2 sed 3dp 6 set.
15 clamp for spaywire my flat for 2 set 3dl Gset 20mm x6mm
12 Bolf with nut and (bormalia , 2 set 3 de 6set, worther . yourn long
17 Binding wine of aluminium 4.39mm dia 2009M 23 Hydre
18 ACSR conductor. 7/2.11 mmidia 24556.
19 Red oxide paint
20 Alburylan oklar (200.11)
of alonger mater of the 76
25 Auti, chimping genter the war.
275 coment concrete sand 1:2:4 2000 22.6m
20 12 x78 0000 12000 W 8°
TOTAL HOLDEN LOCATION TO THE TOTAL T

SUBSTATION! -There are two types of substation. (i) pole - mounted substation. (ii) pringer-mounted substation. A UP+O 125KVA POIR-MOUNTED SUBSTATION is done. good 21 collaboration would be station is done of prepare the material list for a pole-mounted substantion using outdoon type TIF of ts KVA Shepdown oil gooled type. The 11 HV/(433-250) v the double pole structure should be priorision Of Ain-break switch, lightening aurehenon, Ho fuse, LT C.B. .. exc. using channel iron prousons for the Tr and angle inon for BOILTING . The TIFE Ans: Given dala: Pole mounted substation 010 01 TIF = 75 KVA. coverest concentration for the side. TL = P = 73 V = 75 X103 = 3.93A. taking short cht current got. I = 3.93 x1.5 = 5.9A. concentation of current. In L.T. side. V= 11×1, TL = 35×163 = 100A. haxing is Agrained for short-chi. T-100X1-5-150 A. and 12000 1800 1800

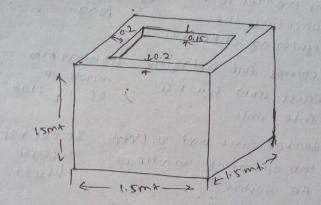
selection of Acerticonductor.

From the conductor chat for the current rating Of 5.01014 We many letter 20mm2 on 7/2/11mm Area conduction is severted for HTZ connection.

selection of cable for	LT.		
from the conduction ch	and we may select.	9500	1
on 19/2, somm dia 3-000	ne cable for LT.	cosuse	CHIO
	pains a state hux ser		.0
M 32 0027/20/13 1227/20/1	PHENON AWAY		
no Description securi	Contrary Quantity	8 0	214
	AV/439-250V. 1	act of	MO.
RSJ ON PCC	75 KVA		
Pole	antic or	211	1/03
nonsalgrand maring trackly	X100 mm.		
listaining arriesson.	114d - 200 T	. 24	10
	thrisontal type.		M
	openating handle	HM	
of hour and are	3-0, 11:KV; COMPIRAR	300	NO
honn-gap Ruse	Sed, MRV, Composition Sed	D	1 10
or ACSR conduction fon Hy. side.	20mm on 7/2.11mm	As per	(
	the state of the	~	er.
E. I. Caple of the	95 mm on 1917.50mm dia	Ag	por
	H'L'STHED		
9 M. Marcoll	433M, 100A.	3	100
Aon top cross arm	100 MM 750 MM	4	NU
and the pare	The state of the state of the		
10 m.s. channel for.	agio to pollowor		
cnos ann fon H.a.	42800 mm ford.	4	N
fuse and A.b. switch.			
11 m.s. anose boiling.	most lemos	a	No
the TIF MAN 10% 1	72800mm long.		
12 m.s. angle cross arm		a	Mos
for supporting the			
301+ mole of mole a	Mys conduction cha		
13 M.S. channel for		2	NO1
supporting lightning and esten	now technology of most		

14 march for contra contratable there is a second	
the acost across mode of from he see now.	
for the last m.s. Heat	
15. Bracket unit en	16
>>\\\\\\\\\\\\\\\\\\\\\\\\\\\\\\\\\\\\	
D clamp for operating thickness. handle of fib switch.	a to the
1 10 000 00	
the ms. poke with mut & 10 mm dia As per nos	
17 earthing set complete aset 1 set.	1
18 G.T. 20144 8 2126. AS Per.	
19 Disc insulation. 1144 3 Mos.	TO THE STATE OF TH
20 stay wine with 710 swa. 2 see.	
Complete set	
polification and the second se	THE PARTY
(double) Co. Pro	
or singer board As per 31s. I No.	
23 Antichimbing device	200
an jumpor wire AAC AL POR	1 3
25 Red oxite point and broand As per.	
At Don	The state of the
smoot concluste and 1:5:0	
for pole 8 stars	
and the state of t	
A CONTRACTOR OF THE PROPERTY O	
of for 38 up of too and fight point in a Besiden	
Of For 38 no of Foo and light point in a Residencial bulloth x mescribed which shope of B.D.D will be believe	
bulloth & accorded by	1
bulloting mesercibed with the same the	
bulloting recruited the first throw as A a transfer the college to	
Lautoling reservited the same and and analysis the same and	
Lautoling reservited the same and and analysis the same and	
bulloting preservited the property of a control of a cont	
Lautodan's reserviced to the same of the s	
Lutoling reservited the state of a control of a control of the state o	
Lutions recruited to the state of the state	
Lautodan's reserviced to the same of the s	

Plinth mounted substation a mepane an estimate of moterial for a printy mounted evisitation 11/0.41KV, 250KVA A/V 50Hz out of substaction. Ans -Given data: - plints mounted substation. KVA TOLYON OF TIF = 250 KVA. concreted tou H.J. S= 13 V_I_ T_ = 13.02 A 250X103 = 13.12 According I.F., mule short out ourment is 1's time of normal connect; so that fac = 13.12 XI.5 = 19.684 amarea board he say say cuinnest caliculation for 4-7 p payments son The short cut courself is 1.5 times of the full-load CUMPA. = 360: 341X1-5=541.2A. 28 3103 selection of conductor, for HT he may select those the conductor check somme or 7/2011 mm & ACSR conduction is selected selection of conduction for U.T. we may select youmm? or bookerts 61/3 mm dia avuning conductor for the current having of 541.2 A. conficulation of the volume of coment on cheft for The outer volume = length x breath x height = 1.5x1.5 x1.5 = 3.375m3 impr voume = 1.1 ×1.1 × 1.35 = 1.6335 .mtm3 Lotal volume of plinth= outer volume-inner value = 3.375 - 1.6335 = 1.7415 M



Material	list.
100101001	451

			Property and
SL	Description	specification quantity	Units.
1	Distabilition 77	(1/0.4) KV, 250KVA 1	10.
2	RSJ POIR OR	\$20 my 100 mm 3	Mos.
~	PCC POIR	10 griw pribrill	Hos
3	ugh ting annesten	Publiky molamous 3	
4	Air break switch	3-0 complete with	HO
	gno	of yours dia.	
5	Honn gap fue unit	20 11KV COMPLETE 3	Mo.
7.6.	ACSR conduction for	20mm, 712/1mm 10	w1.
	H-7. Caste.	400mi? 61/3.00mm 10	mt.
+	L.T. Cable	2 (000 · cala 0	
8.	L.T CKH breaker	010 fill tope 3	Mos.
9/1	ms chang cross	N among month	1405.
	arm for H.G. tuse.	X 5800 ww 70 v8	
10.	ms angle creak our	35 X 35 X 40 10 10 10	1405.
	for support the bolt		

W	ms channel for ACKYOX28 supporting the : lon eight ening annesten.		Ho.
12	clamps for fining the you	ms flat	ned 24
13.	Braxel unix and p. Clamp for operating handle of AB switch	35 x 35 x 35 mm thicknew (uset)	16 70
14	mesh bolt with nutard women.	20 mm p	AR FOR
15.	Earthing set complete.		1 Set
16.	GI earthing stoping	8 5000.	20 meter
17.	strain insulation with	IIKV.	3 No
18.	stare wine with	7/10.5005	2 set
	complete set.	1/10 200	30
19.	Birding wine of		
		Sand Coll And	200 gm
20	Danger board with clamp	AS PERBIS	1 Ni
	Humber plate with clamp		1 H
	substation plate with clan		1 W
23	Anticlimbing device	7000 15 to 12 10	AS'Pel
त्र्प.	Jumpen wine	AAC	MON.
25	Red oxide pount.	DIAM I T	()
26.			0
27		11. 21.4 1.	
28			AS RE